Shinjuku City Japanese-Language Classes (SJC)

Shinjuku City offers Japanese-language classes in which volunteers teach basic conversational Japanese for everyday living. Why not join a class in Shinjuku City?

Qualifications: Those whose mother tongue is not Japanese and who need to learn Japanese essential to everyday living. These classes are for beginners. If the number of applicants exceeds capacity, those who live in Shinjuku City will be given priority. (Note: Those of junior high school age



To apply, please complete the application form on the back (page 4) and submit it in the one of the two ways below:

- File your application in person at one of the following locations:
- Inside Shinjuku Cosmic Center, Regional Exchange Division (3-1-2 Okubo, Shinjuku-ku)
- · Shinjuku City Office 1F, Shinjuku Foreign Resident Advisory Corner (1-4-1 Kabukicho, Shinjuku-ku)
- Shinjuku Multicultural Plaza (Hygeia 11F, 2-44-1 Kabukicho, Shinjuku-ku)
- Attach your application form to an email and send it to:
- Email: sjc@regasu-shinjuku.or.jp (To: Shinjuku City Japanese-Language Class Office)

Sponsored by

Shinjuku City

Administrative Office: Regional Exchange Division, Regional Children's Department, Shinjuku Foundation for Creation of Future

Telephone Inquiries

Korean: 03-5272-5080 Chinese: 03-5272-5070 English: 03-5272-5060 Japanese: 03-3232-5121 Other languages: 03-5291-5171

Email inquiries

sjc@regasu-shinjuku.or.jp (same as the address for (2) above)



Scan the above QR code for the application

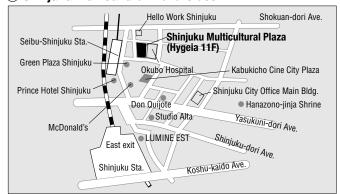
List of Shinjuku City Japanese-Language Classes

Class Times: Morning class, 9:30 to 11:30 a.m.; evening class, 6:30 to 8:30 p.m.

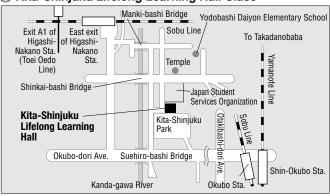
Course Terms: First term, April through July; second term, September through December; and third term, January through March (There are no classes during the year-end/New Year holidays, or on national holidays and the days the venues are closed.)
You can participate in the morning classes up to twice a week.

	Time	Class Name Location	Location		Day				Fee			Closed	
			LOCATION	Mon.	Tue.	Wed.	Thu.	Fri.	1 st Term	2 nd Term	3 rd Term	Ciosed	
1	Morning	Shinjuku Multicultural Plaza Morning Class	Hygeia 11F, 2-44-1 Kabuki-cho, Shinjuku-ku ★ A five-minute walk from Shinjuku Station on the Seibu					•				2nd and 4th	
	Evening	Shinjuku Multicultural Plaza Monday Evening Class	Shinjuku Line ★ A 10-minute walk from the east exit of Shinjuku Station on the JR, Odakyu, and Keio lines;	•					¥2,000 ¥2,00	¥2,000	,000 ¥1,500	2nd and 4th Wed. of every month	
		Shinjuku Multicultural Plaza Thursday Evening Class	Marunouchi Śubway Line; and Toei Oedo and Shinjuku lines				•						
2	Morning	Kita-Shinjuku Lifelong Learning Hall Class (3F classroom A; 3F audiovisual room only on 3 rd Friday)	3-20-2 Kita-Shinjuku, Shinjuku-ku ★ A 12-minute walk from JR Okubo Station ★ A nine-minute walk from the east exit of JR Higashi-Nakano Station ★ A 13-minute walk from the exit A1 of Higashi-Nakano Station on the Toei Oedo Line					•			¥1,500	4th Mon. of every month	
3	Morning	Yotsuya Hiroba Plaza Class (2F community room 4)	4-20 Yotsuya, Shinjuku-ku ★ A five-minute walk from the No. 2 exit of Yotsuya-Sanchome Station on the Marunouchi Subway Line ★ A seven-minute walk from the exit A1 of Akebonobashi Station on the Toei Shinjuku Line			•			¥2,000	¥2,000	¥1,500	Every Thu.	
4	Morning	Tsunohazu Chiiki Center Class (meeting room A)	4-33-7 Nishi-Shinjuku, Shinjuku-ku ★ A ten-minute walk from the east exit of Hatsudai Station on the Keio Line ★ A ten-minute walk from the exit A5 of Tochomae Station on the Toei Oedo Line	•					¥2,000	¥2,000	¥1,500	4th Sun. in February, May, August, and November	
5	Morning	Ushigome Tansu Chiiki Center Class (4F Bara [rose] B)	15 Tansu-machi, Shinjuku-ku ★ Less than a one-minute walk from the exit A1 of Ushigome- Kagurazaka Station on the Toei Oedo Line		•				¥2,000	¥2,000	¥1,500	2nd Sun. in February, May, August, and November	
6	Morning	Totsuka Chiiki Center Class (5F cooking/ handicraft room)	2-18-1 Takadanobaba, Shinjuku- ku ★ A two-minute walk from Takadanobaba Station on the JR and Seibu-Shinjuku lines		•					¥2,000	¥1,500		
7	Morning	Shinjuku Cosmic Center Class (3F small meeting room)	3-1-2 Okubo, Shinjuku-ku ★ A two-minute walk from the No. 3 exit of Nishi-Waseda Station on the Fukutoshin Subway Line		•				¥2,000	¥2,000	¥1,500	2nd Mon. (the following day if the 2nd Monday falls on a national holiday)	
8	Morning	Shinjuku Bunka Center Class (4F meeting room 2)	6-14-1, Shinjuku, Shinjuku-ku ★ A seven-minute walk from the exit A2 of Higashi-Shinjuku Station on the Toei Oedo Line and Fukutoshin Subway Line			•			¥2,000	Classes suspended due to renovations		2nd Tue. of every month	
9	Morning	Wakamatsu Chiiki Center Class (2F meeting room 1)	12-6 Wakamatsu-cho, Shinjuku-ku ★ A two-minute walk from Wakamatsu-Kawada Station on the Toei Oedo Line				•			¥2,000	¥1,500	3rd Sun. in February, May, August, and November	
10	Morning	Okubo Chiiki Center Class (3F cooking/crafts room)	2-12-7 Okubo, Shinjuku-ku ★ An eight-minute walk from JR Shin-Okubo Station ★ A seven-minute walk from the exit B2 of Higashi-Shinjuku Station on the Toei Oedo Line and Fukutoshin Subway Line					•		¥2,000	¥1,500		

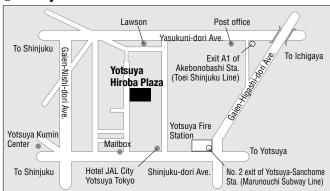
(1) Shinjuku Multicultural Plaza Class



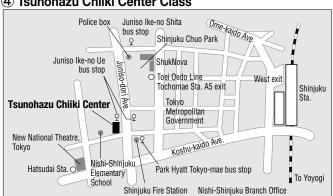
② Kita-Shinjuku Lifelong Learning Hall Class



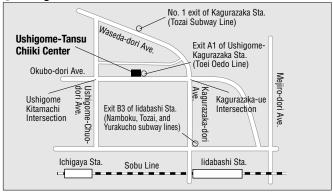
③ Yotsuya Hiroba Plaza Class



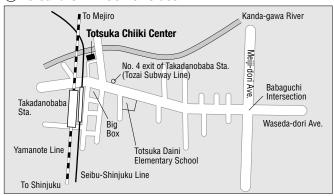
4 Tsunohazu Chiiki Center Class



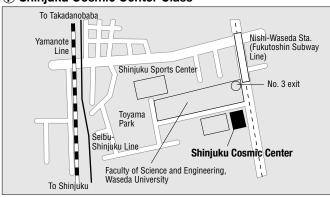
⑤ Ushigome-Tansu Chiiki Center Class



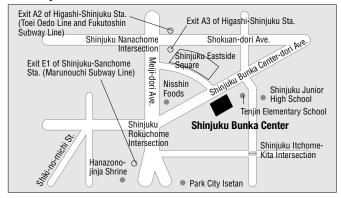
6 Totsuka Chiiki Center Class



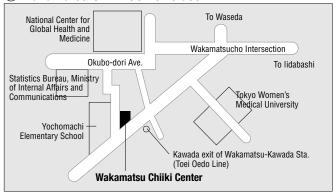
(7) Shinjuku Cosmic Center Class



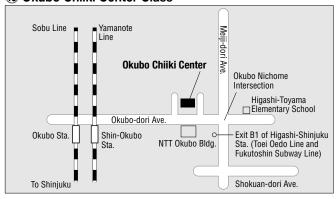
8 Shinjuku Bunka Center Class



Wakamatsu Chiiki Center Class



10 Okubo Chiiki Center Class



office and for admini	istrative purposes. ne volunteers share	The Shinjuku City C personal information	office, the Shir	njuku Foundation for Con the form. Your infor	d for communications from the class creation of Future—which is the office mation will not be used for purposes					
1. When do you wa	ant to start taking	classes? (require	ed information	on)						
☐ Immediately	☐ First term (Ap	oril–July) 🗌 Seco	nd term (Sep	tember-December)	☐ Third term (January–March)					
2. Personal inform	ation (required in	formation)			n Your Japanese-Speaking					
Full name				Contact Person						
Your name in katakana				Full name						
Full postal address *Please include the name of the apartment/building and your room/unit number if applicable.		(Postal code)		Your name in katakana Relationship to you	☐ Husband ☐ Wife ☐ Parent ☐ Child ☐ Friend ☐ Other (
Telephone number				Telephone number	- Suici (
E-mail address				E-mail address						
Nationality				_ man address						
Language(s) you understand well										
Date of birth										
4. Your Class(es) o	of Choice (must fi	ll in) *Please pu	t a checkma	rk (✓) next to the o	class(es) you want to take.					
Type of	Hours	Checkmark (✓) space		Class						
Once a week	•	Evening 6:30–8:30 p.m.		Shinjuku Multicultural P	laza Monday Evening Class					
(You can only partic	ipate in one class.)			Shinjuku Multicultural Plaza Thursday Evening Class						
				Shinjuku Multicultural P	laza Morning Class (Fri.)					
				Kita-Shinjuku Lifelong L	earning Hall Class (Fri.)					
		Morning 9:30–11:30 a.m.		Yotsuya Hiroba Class (V	Ved.)					
Once a				Tsunohazu Chiiki Center	r Class (Mon.)					
(You can participat	te in two classes.)			Ushigome-Tansu Chiiki	Center Class (Tue.)					
*If you would like to	•			Totsuka Chiiki Center Cl	lass (Tue.)					
please check b	ooth locations.			Shinjuku Cosmic Center	r Class (Tue.)					
				Shinjuku Bunka Center	Class (Wed.)					
				Wakamatsu Chiiki Cente	er Class (Thu.)					
				Okubo Chiiki Center Class (Fri.)						
5. Questions abou	t your life in Japa	ın:								
How many times have	you come to Japan?	☐ This is my first til	me. 🗌 I have c	ome several times.						
Japanese-Language	e School or Universi	ty: \square Enrolled \square Not	enrolled							
Length of your stay in	Japan to date:	years and	_ months							
How long will you be I	living in Japan?	Between 3 and 6 montl	hs 🗌 Between	7 and 11 months	ear or longer					
		an choose more than o friends with Japanese		essary for work	udy in Japan/to go to college					
Hearing	our Japanese-language understand what the c understand if the othe understand some work not seem to catch any	other person is saying. r person talks slowly. ds.	Reading	☐ I can understand the r☐ I can understand simp☐ I can understand sign:☐ I cannot read at all.	ole memos, and signs at the train station.					
☐ I can	say what I want to say talk with my neighbors introduce myself and s not speak at all.	S.	Writing	 □ I can write my own profile in sentences. □ I can write memos and leave messages for my neighbors. □ I can write my name, country and address. □ I cannot write at all. 						

Date Received

(Year)

(Month)

(Date)

Application Form

Received by

(Time)